Industrial Marketing Management xxx (2016) xxx-xxx



Contents lists available at ScienceDirect

Industrial Marketing Management



Servitization, digitization and supply chain interdependency

Ferran Vendrell-Herrero^{a,*}, Oscar F. Bustinza^b, Glenn Parry^c, Nikos Georgantzis^{d,e}

^a Birmingham Business School, University of Birmingham, United Kingdom

^b Department of Management, University of Granada, Granada, Spain

^c Department of Strategy, University of the West of England, United Kingdom

^d University of Reading, United Kingdom

e LEE & Economics Dept., Universitat Jaume I-Castellon, Spain

ARTICLE INFO

Article history: Received 27 January 2015 Received in revised form 21 May 2016 Accepted 17 June 2016 Available online xxxx

Keywords: Servitization Digitization Interdependences Publishing industry Payment card

ABSTRACT

This study draws on literature at the intersection of servitization, digital business models and supply chain management. Work empirically explores how digital disruption has affected Business-to-Business (B2B) interdependencies. Dematerialization of physical products is transforming the way firms are positioned in the supply chain due to a reduction in production and transport costs and the different ways business engage with customers. Specifically, we propose that these new market conditions can empower downstream firms. We further propose that upstream firms can still capture additional value through digital service if their servitized offer includes difficult to imitate elements. The context of the analysis is the publishing industry. The Payment Card method employed is used to test UK and US consumer's perceptions of digital formats (eBooks) and assess their willingness to pay in relation to printed formats. The method undertaken enables us to elicit aggregated consumer demand for eBooks which in turn identifies optimal pricing strategies for the digital services. Analysis demonstrates that during digital servitization upstream firms should seek to deploy unique resources to ensure their strategic position in the supply chain is not diminished.

© 2016 The Author(s). Published by Elsevier Inc. This is an open access article under the CC BY-NC-ND licenses (http://creativecommons.org/licenses/by-nc-nd/4.0/).

1. Introduction

Product firms are gradually adopting service business models (Cusumano, Kahl, & Suarez, 2015). Approximately two thirds of product firms in developed countries have already adopted a servitization strategy (Neely, 2008). In addition, on average service revenue of product firms accounts for 30% of their total revenue (Fang, Palmatier, & Steenkamp, 2008). Through servitization, firms are able to differentiate their offering and enhance customer engagement (Vandermerwe & Rada, 1988). Nevertheless, recent studies have shown that capturing value through servitization is complex in firms selling manufactured (Benedetti, Neely, & Swink, 2015; Kohtamäki, Partanen, Parida, & Wincent, 2013) and digitalized products (Suarez, Cusumano, & Kahl, 2013). This article seeks to unpack some of the complexities of servitization by examining the role of digital technologies and firm interdependencies, two underexplored elements in servitization literature.

Through digital technologies product firms are able to adopt, design and deliver new smart and connected products that change the way they compete (Porter & Heppelmann, 2014), and provide services

* Corresponding author. *E-mail address:* f.vendrell-herrero@bham.ac.uk (F. Vendrell-Herrero). (Porter & Heppelmann, 2015). The dematerialisation of physical products is merging the trends in digitization and servitization of the offer in product firms (Lerch & Gotsch, 2015). An incipient but growing literature is analysing the role of digital technologies in servitized product firms under the heading digital servitization (Vendrell-Herrero & Wilson, 2016), which is formally described as the provision of digital services embedded in a physical product (Holmström & Partanen, 2014). This stream of literature examines how digital technologies are both a driver and enabler of servitization. In terms of establishing mechanisms of value capture, digital servitization introduces two important obstacles. First, digital services often substitute (or cannibalize) traditional products (Greenstein, 2010), which is challenging in terms of business model implementation (Cusumano et al., 2015). Second, once digital services are created the marginal cost of producing new units is practically zero, which reduces the customers' perception of the value created by the offering (Rifkin, 2014). An important contribution of this study is an analysis of how product firms can overcome these obstacles.

Digital disruption in combination with electronic commerce has affected firm interdependencies and power relationships in a number of different sectors. In the music, taxi and hotel sectors new digital services such as Spotify, Uber and AirBnB have entered the market as downstream retailers and have established competitive offerings by

http://dx.doi.org/10.1016/j.indmarman.2016.06.013

0019-8501/© 2016 The Author(s). Published by Elsevier Inc. This is an open access article under the CC BY-NC-ND license (http://creativecommons.org/licenses/by-nc-nd/4.0/).

F. Vendrell-Herrero et al. / Industrial Marketing Management xxx (2016) xxx-xxx

controlling consumer interaction and making upstream resource owners dependent suppliers. There are examples of upstream firms having maintained a dominant position in the supply chain. For example in the travel industry Airlines have been able to create reliable digital service platforms for retail and retain control over production, service provision and infrastructure operation despite many new digital intermediaries entering the market (Preiss & Murray, 2005). The present article examines how the appearance and growth of digital retailers impacts on the power relationships in the entire supply chain (Cox, 1999). Literature analysing the role of electronic retailers in supply chains has implicitly or explicitly explored the unidirectional dependence of upstream or downstream parties. Analysis of the music industry shows that music producers have increased their dependence on digital retailers (Bustinza, Parry, & Vendrell-Herrero, 2013). Ritala, Golnam, & Wegmann (2014) analyse digital servitization in book sales and find that Amazon uses its scale to dominate the relationship with its suppliers and competitors. These papers examine a particular context from only one perspective and to the best of our knowledge, literature is silent on the analysis of bidirectional, upstream-downstream interdependencies in those contexts. Consequently, a second important contribution of the present research is the analysis of the dynamics of upstream-downstream interdependencies in sectors where digital servitization has occurred.

The book publishing industry is a suitable context for study for a number of reasons. First, product firms in this industry have experimented with digital servitization through the development of digital products, eBooks, and the launch of specific hardware, eReaders (Anand, Olson, & Tripsas, 2009; Gilbert, 2015). Second, the industry has received widespread coverage in the popular press due to disagreements over product pricing between upstream organizations (publishers) and downstream electronic retailers (Baye, De los Santos, & Wildenbeest, 2013). Third, we argue that there is a difference in the market prices sought between a product firm and an electronic retailer as they control, and therefore seek to monetize, different resources. All these factors are features of the publishing industry and underpin the research design based on the comparison between publishers' desired prices and actual market prices of digital services. Therefore, a third important contribution of this study is the method implemented that robustly estimates a product firms' preferred prices. Previous studies analysing the pricing disagreement between product firms and electronic retailers in the publishing industry have used parametric (De los Santos & Wildenbeest, 2015; Reimers & Waldfogel, 2014) or game-theoretic approaches (Gaudin & White, 2014; Li, Lin, Xu, & Swain, 2015). The empirical analysis in this paper exploits survey data for 8000 consumers residing in the UK and USA and elicits the consumers' willingness to pay specific prices using the payment card method (Camacho-Cuenca, García-Gallego, Georgantzís, & Sabater-Grande, 2004; Ryan & Watson, 2009). This exercise informs firms' decision-making and can be used to estimate the price that maximises publishers' profit.

The paper proceeds as follows. The next section develops the theoretical underpinning, positioning the paper as a study that examines how digital servitization affects the vertical interdependencies in supply chains. Insights allow the development of two testable theoretical propositions. Section 3 builds upon the particular case of the publishing industry and presents arguments as to why this is a suitable context to test theoretical propositions. Section 4 explains the data gathering process, describes methodology, and shows results. Section 5 presents a discussion of the results in relation to the current debates in the publishing industry. Section 6 closes the work with relevant theoretical and managerial implications and future research.

2. Theoretical underpinning

2.1. Structure of power in upstream-downstream relationships

Supply chain management (SCM) encompasses the efforts involved in delivering and producing products and services in the value chain (Sherer, 2005). SCM links the processes across supplier–user companies and functions that enable the value chain to make products and provide services to the customer (Cox, Blackstone, & Spencer, 1995). The paradigm moves beyond the individual organization to a broader perspective examining the value-creating network formed by the key firms (Kothandaraman & Wilson, 2001). Firms work together in supply chains, but seek to maximize their individual power to capture greater value for themselves (Peppard & Rylander, 2006). The linkages between the systems of interdependent activities that compose a product's supply chain create the structures of power and therefore the resolution of the trade-offs created within these linkages provides a source of firm competitive advantage (Porter, 1985).

The research presented here builds upon theory of organizational power within the supply chain and follows Cox (1999), who describes power as an unbalanced relationship in which either upstream or downstream parties in the supply chain have the capacity to appropriate most of the value created within exchanges. Power can be examined from a single perspective, studying the dependence of the focal or partner company, where dependence is the unidirectional reliance of a party on its counterpart (Scheer, Miao, & Palmatier, 2014). Dependence plays a critical role in industrial marketing relationships and impacts on strategic behaviour and economic outcomes with widely divergent results (Lusch & Brown, 1996). An alternative and more integrative approach looks at power from a bidirectional perspective (Kumar, Scheer, & Steenkamp, 1995), studying the magnitude of interdependence between parties (e.g. level of dependency of the focal and partner parties) and the dyadic structure of power in terms of interdependencies (e.g. asymmetric or symmetric interdependencies). In a meta-analysis of the literature on interdependencies, Scheer et al. (2014) conclude that the impact of Business-to-Business (B2B) interdependencies differs from those of Business-to-Consumer (B2C) and product-based exchange relationships differ from service-based relationships.

Asymmetries of power in the supply chain can result from a firm having market dominance in terms of size and market share. In addition other strategic factors influence power imbalances between upstream and downstream companies. For instance, Palmer, Simmons, Robinson, and Fearne (2015) describe how downstream suppliers can produce power imbalances through institutionalizing industrial workshops, a venue based mechanism where the dominant partner enhances their standing in B2B exchanges by enacting presentations, discussions and award ceremonies. The approach ensures that institutional logics of a dominant buyer are persistent in the face of any potential supplier disruption and supplier dependence is increased through the generation of collective identities and the enhancement of supplier docility. Another way of exercising power is to increase switching costs through the enforcement of specific technology adoption. Hart and Saunders (1997) provide an example of the implementation of firm specific Electronic Data Interchange (EDI) technology. Non-dominant firms had to change to the powerful firms chosen technology if they wish to do business with them, locking them into the relationship by increasing their switching cost and making them technologically dependent.

The fact that an organization has power over another does not imply that power is exercised. The existence of power is not necessarily incompatible with trust and cooperation between upstream and downstream parties (Kumar, 2005). He, Ghobadian, and Gallear (2013) found that in long-term relationships the dominant company holding the balance of power could enhance knowledge acquisition processes and improve the performance of the supply chain by restraining from the use of their power.

The reviewed literature on power in supply chains is illustrated in Table 1 in a representation of power structure and perspective. On the horizontal axis, supplier–buyer interactions are analysed as unidirectional (i.e. the context is analysed from the perspective of the focal company only) or bidirectional (i.e. the context is analysed from the perspective of both focal and partner companies). On the vertical axis, power relationships can be balanced or unbalanced.

F. Vendrell-Herrero et al. / Industrial Marketing Management xxx (2016) xxx-xxx

Table 1

What are interdependences and the risks of asymmetric interdependences? Source: Author elaboration

		Supply chain focus	
		Unidirectional	Bidirectional
Dyadic structure	Balanced	Quadrant I	Quadrant III
of power		No switching costs – perfect competition.	Symmetric
·		See for example:	interdependence.
		Bell, Auh, S., and Smalley (2005), Cannon, Doney, Mullen, and Petersen	See for example:
		(2010), and Suarez et al. (2013)	Celly and Frazier (1996), Kumar et al. (1995), Lusch and Brown
			(1996), and Morgan and Hunt (1994)
	Unbalanced	Quadrant II	Quadrant IV
		Focal or partner dependence.	Asymmetric interdependence.
		See for example:	See for example:
		Eggert and Ulaga (2010), Ferguson, Paulin, and Bergeron (2005),	Gulati and Sytch (2007), Hart and Saunders (1997), Kim (2002), and
		Opresnik and Taisch (2015), Palmer et al. (2015), Parry et al. (2012), and Ritala et al. (2014).	Kumar et al. (1995, 1998).

Four quadrants of power are created. Quadrant I reflects competitive markets in which numerous buyers and suppliers operate. In those markets there are no vertical dependencies because there are either no switching costs or they are very low. Quadrants II and IV represent those markets in which upstream or downstream organizations can exert some power over the other parties in the supply chain. The difference between those quadrants resides in the unit of analysis. Whilst studies in Quadrant II analyse the power imbalances from one perspective, either the dependent party or the one exercising the power, Quadrant IV analyses imbalances from two perspectives, such that both parties may be dependent on each other, but this dependency is asymmetric. Studies in Quadrant IV examine actions and reactions and take a broader perspective than Quadrant II, creating greater understanding of the dynamics of power in supply chains. Finally, studies in Quadrant III similarly to Quadrant IV analyse supply chains in which buyer and seller are dependent on each other, but in the case of Quadrant III the parties are equally dependent.

2.2. Digital servitization disruption

Servitization refers to the process where firms set out to create greater value by increasing the services they offer (Vandermerwe & Rada, 1988). The focus of academic literature has been on product firms from different industry sectors that have developed services to add value, revenue and profit, to their particular business operations (Baines & Lightfoot, 2013; Cusumano et al., 2015; Neely, 2008). At a theoretical level the addition of services in product firms seems to be an important element in enhancing the value of a products' technical performance and securing a competitive position in a supply chain (Matthyssens & Vandenbempt, 2008; Vandermerwe & Rada, 1988). In addition, the process of servitization develops the firm's innovative capabilities, creating value at the consumer level by offering a balance of products and services (Visnjic & Van Looy, 2013). Nevertheless, recent empirical studies indicate that the addition of services is not a guarantee of increased firm performance (Benedetti et al., 2015; Kohtamäki et al., 2013; Kowalkowski, Windahl, Kindström, & Gebauer, 2015; Suarez et al., 2013). There are different factors such as product lifecycle and the threat of entry of new competitors that influence the capacity to capture value from service implementation (Cusumano et al., 2015). The addition of services in product firms often requires a period of organizational transformation and if the firm is under stable market conditions the process of value capture can remain invariant (Lepak, Smith, & Taylor, 2007).

The process of value capture can change when disruptive shocks arise (Christensen, 1997) and digital technology disrupts the way product firms compete and offer services (Lerch & Gotsch, 2015; Porter & Heppelmann, 2014, 2015; Vendrell-Herrero & Wilson, 2016). Digital technologies are changing employment relations and increasing firm productivity, but may also bring higher unemployment (Brynjolfsson & McAfee, 2011). Business models reflect consumer's requirement, how value is delivered, consumer lock-in, processes of value capture and profit generation (Teece, 2010). Chesbrough and Rosenbloom (2002) state that the implementation of new business models unlocks latent value from existing technology, linking technical potential and realization of economic value. The digital transformation of business models is re-shaping consumer preferences and consumption as industries are introducing digital technologies to enhance their competitiveness in order to change customer relationships (Dellarocas, 2003), internal processes (BarNir, Gallaugher, & Auger, 2003) and value propositions (Lusch, Vargo, & Tanniru, 2010). 'Digitization' is becoming "the new norm" (Hinssen, 2010).

Are digitization and servitization the same or at least similar constructs? Whilst it is possible to move towards service without digitizing the offer, and it is possible to digitize an offer without offering it as a service, the interaction between digitization and servitization is considered very strong (Gago & Rubalcaba, 2007; Lerch & Gotsch, 2015). Kindström and Kowalkowski (2014) find that digitization facilitates the development of cost-efficient operations and is an enabler of service quality through better resource allocation and more accurate information sharing inside and outside the boundaries of the firm. The provision of digital services has become a sub-stream of service business model creation or servitization (Baird & Raghu, 2015) and has enhanced the functioning of servitized supply chains (Holmström & Partanen, 2014). This sub-stream of research, described recently as 'Digital Servitization' (Vendrell-Herrero & Wilson, 2016), is defined as the provision of ITenabled (i.e. digital) services relying on digital components embedded in physical products (Holmström & Partanen, 2014; Schroeder & Kotlarsky, 2015).

The field of digital servitization is differentiated from mainstream servitization in three aspects. First, the marginal cost of digital services is near zero (Rifkin, 2014). Second, whilst services are usually complementary to a product offering (Cusumano et al., 2015), digital services are often substitutes for traditional products (Greenstein, 2010). Finally, digital technologies, as with other disruptive technology, open new business opportunities that can be executed by new entrants (Christensen, 1997), especially hardware and software developers or retailers.

An incipient body of empirical research has explored digital servitization in specific contexts which include manufacturing (Opresnik & Taisch, 2015), software companies (Suarez et al., 2013), and the recorded music industry (Parry, Bustinza, & Vendrell-Herrero, 2012). These empirical papers can be linked to the theoretical framework of firm interdependencies seen in Table 1. Suarez et al. (2013) analyse service business models of software companies from a unidirectional perspective and assume that there are no switching costs between software suppliers and their clients, so are located in Quadrant I of Table 1. Further to their discussion of servitization, both Parry et al. (2012) and Opresnik and Taisch (2015) implicitly analyse power

imbalances experienced by the focal upstream company due to the introduction of digital technology into their business model (Quadrant II of Table 1). The work presented here builds on this past research and identifies a gap in the literature as no empirical papers have been found which address digital servitization and supply chain power dynamics corresponding to Quadrants III and IV of Table 1.

2.3. Digital servitization and firm interdependencies

Digital servitization can offer opportunities to downstream companies to improve their position in the supply chain. Wise and Baumgartner (1999) show that there are economic and environmental rationales for firms to go downstream and capture value from additional services. Further to this, Stabell and Fjeldstad (1998) find that downstream firms can achieve a dominant position in a supply chain through the improvement of communication with customers and other organizations.

Supplier linkages are essential determinants of supply chain performance and value generation (Lee, Kwon, & Severance, 2007). Link channels are the point of interaction between clients and a firm's front office, and as the site of supplier relationships act as enablers of interactions where value is co-created, and actions are accessible to both parties (Bustinza et al., 2013). The study of link channels enables greater understanding of consumer needs as they are an important element in creating and capturing value (Lepak et al., 2007; Yoo & Lee, 2011). Firms controlling access to consumers have bargaining power in supply chains and hence link channels are a focus of power and a source of disputes between upstream and downstream firms (Porter & Heppelman, 2014).

A move downstream towards the final customer in a supply chain yields opportunities for organizations, enabling them to draw upon increased volumes of consumer data and use increasingly sophisticated methods to analyse such data (Neely, 2008; Bell, 2015). Such action potentially also empowers consumers in B2C relations (Bustinza et al., 2013) and downstream organizations in B2B relations (Wise & Baumgartner, 1999). Therefore, disruption caused by digital servitization might have substantial impact on the upstream–down-stream power structure. The process of downstream empowerment generates asymmetric interdependencies in processes of digital servitization.

Proposition 1. Digital servitization increases the relative dependence of upstream firms on downstream companies.

Digital technology is an engine for service innovation (Carlborg, Kindström, & Kowalkowski, 2014; Gago & Rubalcaba, 2007), and therefore it enables upstream organizations to move from gaining value through traditional product-centric business models to creating greater value from service offerings (Holmström & Partanen, 2014). The process of value creation and capture are often separate, but connected products allow firms to rethink how value is created and captured, and how they could capture data and evolve the business models with traditional or new partners (Porter & Heppelmann, 2014; Parry, Brax, Maull, & Ng, 2016).

Digital service provision by upstream firms may enhance value creation processes but they also need to develop specific strategies (Kumar, Scheer, & Steenkamp, 1998) to enhance their bargaining power or their gains may be appropriated by downstream firms (Coff, 1999; Lepak et al., 2007). Strategies must compensate for the potential impact and reestablish symmetric interdependencies, moving firms from Quadrant IV to Quadrant III in Table 1. These bidirectional relationships have not been explored in the context of digital servitization.

According to Stabell and Fjeldstad (1998), upstream companies can rebalance interdependencies by regaining control in the linkages and communication channels with customers. The identification, management and deployment of unique resources has been identified as an essential factor to increase firm competitive advantage (Sirmon & Hitt, 2003), networks (Keil, Maula, & Wilson, 2010), and market positioning (Costa, Cool, & Dierickx, 2013; Finne, Turunen, & Eloranta, 2015) and hence improve value capture mechanisms. Unique resources can take different forms such as patents, intellectual property rights or copyrights, tacit knowledge, organization culture and flexibility, etc. Product firms adding digital services to their offer must learn how to leverage their unique resources in order to rebalance their position of power in respect of downstream firms (Ulaga & Reinhart, 2011). We argue that the deployment of such unique resources provide opportunities for upstream firms to reshape the competitive landscape because they improve negotiation power and can give the provider access to the linkage with customers. Following this argumentation we contend that for product firms offering digital services bargaining power enhancement is achieved through the control and deployment of unique resources.

Proposition 2. Unique resources allow upstream companies to reduce relative dependence on downstream companies.

3. The context of the study: the publishing industry

There are several reasons that justify the selection of the book publishing industry as the empirical context for this study. First, the publishing industry continues to face digital servitization disruption. Similar to other creative and entertainment industries, the book industry business model changed from selling content in only tangible physical format, hardback and softback books, to offering content in both physical and digital forms (Baye et al., 2013). The eBook is the main digital offer in the publishing industry (Gilbert, 2015). It has a digital component (i.e. files), which are embedded in physical hardware during use, and therefore it complies with definitions of digital servitization (Shroeder & Kotlarsky, 2015; Holmström & Partanen, 2014). According to Greenstein (2010), a difficulty in assessing the value created by the digital servitization of a product arises as the new offering may partly cannibalize the existing offering. In the case of the publishing industry the effect of cannibalization is straightforward to access given that the new offer creates little if any new demand and any additional financial value realised is due to the consumer's increased valuation of the new offer over the old.

Second, the publishing industry has Business-to-Business (B2B) interdependencies between upstream (i.e. publishers) and downstream (i.e. retailers) firms. Industry firms have a large proportion of their personnel in boundary spanning roles, upstream to contract for and supervise production of books, and downstream to achieve optimal distribution, promote and market the products. The individuals in the boundary roles monitor the environment, providing information to the firm, which helps develop strategy to fit the organizations position within an uncertain environment (Aldrich & Herker, 1977; Ferguson, Paulin, & Bergeron, 2005).

The market structure changed dramatically with digital servitization, producing power imbalances in the publishing industry (Gilbert, 2015). In the 1990s the first electronic retailers, e-retailers, entered the market selling only physical books via online stores. More than 30 e-retailers appeared in the US including Wordsworth, Powells and Amazon (Clay, Krishnan, & Wolff, 2001, p. 532). Following innovation in file formats and after 2007 when dedicated hardware was launched, eBook sales generated significant growth in sales volumes (Anand et al., 2009).

Third, and importantly, the dynamics of power imbalances can be directly observed with the analysis of a single variable: the price. Recent studies have provided theoretical models in which price determination is the main factor of disagreement between publishers and retailers (Gaudin & White, 2014; Hua, Cheng, & Wuang, 2011; Li et al., 2015). At a theoretical level there are two main models employed in the publishing industry to set the final price for consumers — see Gilbert (2015) for more details. The first is the *wholesale model* where a

<u>ARTICLE IN PRESS</u>

producer receives the designated wholesale price for each unit of the product and the retailer sets the retail or market price, which determines total industry revenues. In the second model, described as an *agent model*, the publisher sets the market price and the retailer sells the product as its agent, getting a portion of the market price.

The structure of retailing produces disagreement in pricing strategies between publishers and retailers due to the different economic interests of the actors. The six largest publishers in the US, accounting for 90% of the eBook market, have sought to enhance the market value of eBooks, and have been described as an oligopoly (Baye et al., 2013). Those firms have traditionally behaved as profit maximizers, and they have been accused of colluding to increase prices (De los Santos & Wildenbeest, 2015; Reimers & Waldfogel, 2014). The model is under threat as digital servitization disruption has reduced the capacity of firms to set horizontal or vertical barriers and control markets (Bradley et al., 2015). Therefore the profitability of publishers (Myrthianos, Vendrell-Herrero, Bustinza, & Parry, 2014) and artists (Byrne, 2012) is decreasing, or at least stagnating. Comparative annual data is difficult to gather but Fig. 1 provides reliable figures for the evolution of publishers' revenues from 2006 to 2013 in UK and US. The data provided shows that publishers' revenues have remained constant during this period.

On the retail side, one single company, Amazon, currently dominates the market, holding significant market power and a monopsony position (Ritala et al., 2014). Amazon's estimated US market share is now 60% eBooks and 30% physical books.¹ The other 40% of the market of eBooks is divided amongst a range of companies including Apple, Barnes & Noble, Google, Asda and others. In 2013 we engaged in a partnership with one of the five global leading publishing companies as part of a project to understand how consumers value digital goods and the likely changes facing the supply network. The industry project partner conducted a survey of 8000 consumers, half of them residing in US and the other half in UK. The survey contained questions regarding eReader ownership and the online stores in which consumers have made a purchase. With this information analysis was undertaken of Amazon's leadership as a retailer in the publishing industry. Table 2 reports mean values for eReader device ownership and purchasing in online stores. In terms of eReaders Amazon has a slightly larger market share; 19.6% of US households and 27.6% of UK households own the Amazon Kindle eReader device. Amazon Kindle's main competitors are the iPad from Apple and android tablets. Their market share ranges between 15% and 20%. The market power of Amazon is more evident through its online store. Results show that 54% of UK consumers and 36% of US consumers have purchased at least one item from Amazon's online store. The iBookstore of Apple is significantly behind with only 3-4% of consumers purchasing from it. The remaining e-retailers have significantly lower market shares.

Amazon has employed an unusual pricing strategy which is to increase their installed base of consumers and revenues, but not necessarily their profit (Reimers & Waldfogel, 2014). To visualize this strategy, Fig. 2 provides detailed information about the evolution of revenues, profit margin and share price of Amazon.com Inc. from 2000 to 2013. This information shows the results of the whole organization and was collected from Amazon's annual reports and Nasdaq. Fig. 2a shows that whilst revenues have grown exponentially, profit margin was negative until 2003 and close to zero from then on. Additionally, Fig. 2b shows that the market perceives revenue as the key metric of worth since the price of Amazon's shares is strongly correlated with revenue, and practically uncorrelated to profit. Consistent with this evidence, in the present research Amazon is considered as a revenue-maximizing firm at least for the period the data for the present study was collected and therefore has a different pricing strategy to publishers who are profit maximizers (Gilbert, 2015). According to standard economic

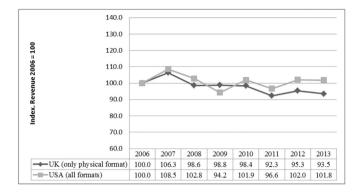


Fig. 1. Publishers' revenue evolution.

Source: UK information only contains sales of books in physical form and is collected by Nielsen Bookscan, US information contains data for the aggregated sales (physical and digital) for 5 of the big six publishers. This information comes from the association of American Publishers.

modelling with reasonable assumptions of downward sloping demand curves and positive costs (Besanko, Dranove, Shanley, & Schaefer, 2000), the optimal price of a profit maximizing company is larger than the optimal price of a revenue maximizing company who pursue an increase of the quantity sold, lowering price and average profit margin (Williamson, 1966).

The evolution of the publishing industry provides further support for this fundamental point of price disagreement between publishers and Amazon – see Baye et al. (2013) or Gilbert (2015) for more detail. The launch of the iPad from Apple in January 2010 gave the publishers a new platform through which they could reach their consumers and a number of leading publishers signed a contract with Apple to sell their content in the iBookstore using the agent model. The agreement was different to previous wholesale model contracts signed with Amazon or other retailers. Apple was the agent and sold the eBooks at the market price decided by the publishers, obtaining 30% commission of the stipulated market price. With this agreement in place the publishers recontracted with their other retailers resulting in an increase of the price for consumers. Amazon was pressurised to accept the new conditions and signed agent contracts with the publishers. However, Amazon was unhappy with this situation and took Apple and the other publishers to the US anti-trust court. Amazon's argument focused on the reduction in consumer surplus produced by the increase in price, which Amazon argued was a direct result of implicit collusion between the publishers and Apple. Amazon won the case in 2013, which produced

Table 2

Market share of Amazon's kindle and Amazon's store.

Hardware (% ownership)	US	UK
Kindle	19.6%	27.6%
Kindle as the only hardware to read eBooks	8.9%	12.3%
iPad	15.9%	19.0%
iPad as the only hardware to read eBooks	8.0%	7.7%
Android tablet	17.4%	19.8%
Android tablet as the only hardware to read eBooks	8.5%	8.4%
Online store (% at least one purchase)	US	UK
Amazon.com	36.1%	54%
iBookstore	4.3%	3.4%
Google books	3%	2.7%
eBay	5.9%	15%
Barnes & Noble	7.8%	-
Asda.com	-	6.2%
Audible.com	2.9%	2.9%
AbeBooks.com	2.4%	4.2%
Alibris.com	1.9%	2.3%

¹ Source Financial Times: http://www.ft.com/cms/s/0/ab87b634-e5ad-11e3-aeef-00144feabdc0.html#axzz34mua7vxp Last accessed June 16th, 2014.

F. Vendrell-Herrero et al. / Industrial Marketing Management xxx (2016) xxx-xxx

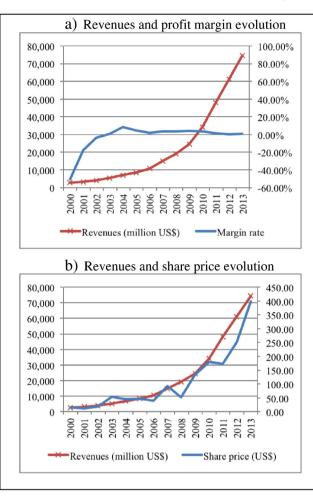


Fig. 2. Summary of results of Amazon from 2000 to 2013. a. Revenues and profit margin evolution. b. Revenues and share price evolution.

Source: Own elaborated based on data obtained from Amazon's annual reports and Nasdaq.

a return to wholesale agreements in UK and US markets. De los Santos and Wildenbeest (2015) conducted an event study to examine the price shift in the book market when wholesale agreement was enforced in the US. They found that on average book prices were down by 18% when retailers recovered the capacity to decide a book's prices through wholesale agreements. This scenario evokes a situation where there are no joint profit considerations. Reimers and Waldfogel (2014) collected market information of hourly price changes of bestsellers in the years 2012 and 2013 and they estimate the price elasticity for eBooks sold by Amazon. Their evidence suggests that eBooks are priced below the static profit maximizing levels.

Finally, the publishing industry has another important characteristic that develops the theoretical underpinning of this work. Publishers offer two types of books: titles protected with exclusive copyrights, considered non-imitable resources (Miller & Shamsie, 1996), and titles without those exclusive rights. In this regard the research is based on a quasi-natural experiment, distinguishing between two forms of novels: classic and modern. According to Heald (2014) the main difference between these forms of novels is who owns the copyrights: new releases (e.g. Harry Potter) have exclusive copyrights and this provides the publisher with power to deploy and enforce unique resources, rebalancing interdependencies with retailers; in contrast classic novels (e.g. Shakespeare's Romeo and Juliet) don't have exclusivity in their copyrights and hence the power imbalance between retailers and publishers is towards retailers. Altogether, the elements discussed enable us to

consider the publishing industry as a suitable empirical context to test our theoretical propositions.

4. Methodology, data and results

4.1. General description of the method

The aim of the present research is to examine upstream and downstream pricing strategies in the publishing industry, as prices reflect power imbalances in the publishing supply chain. After a process of digital servitization the publishing industry has a new format, eBook, and a dominant retailer, Amazon, who seeks to maximize revenues, and consequently according to standard economic theory its optimal price needs to be below the profit maximizing price of the producer (Williamson, 1966). The analysis in this paper begins after the point a reader has chosen the specific book that they wish to read. At this point, the reader needs to make a decision on whether to purchase the book in either physical or electronic format. Whilst the content in both formats is exactly the same, readers might allocate different value to formats offered on the basis of reasons such as the cult of tangible ownership or the appreciation of the experience of visiting a bookstore (Ng & Smith, 2012). The relative price of the electronic version in relation to the traditional physical version of the book is an important determinant for the choice between these two varieties. The method here acknowledges the existence of separate monopolies constructed around each title, whilst the price of the traditional and electronic version is one of the key determinants of the share of the two varieties of each book in a closed market.

In this empirical context the first theoretical proposition of the paper – digital servitization enhances downstream firms power – will be validated if eBook market price is below publisher's profit maximizing price point. In addition, the second theoretical proposition states that publishers can regain power by deploying unique resources, in this context exclusive copyright. The second theoretical proposition will be empirically validated if, in addition to the validation of Proposition 1, there is no significant difference between eBook market price and publisher's profit maximizing price point for new releases over which the publisher holds exclusive copyrights.

The test described requires four different steps; first, the identification of average market prices for each eBook category of interest (i.e. classic novels and new releases). For greater robustness the analysis is performed in two large and relevant markets; the UK and US. Second, the specification of a precise form of the demand function resulting from the elicitation of an accurate pattern of product choice per relative price interval, estimated using the payment card method via extensive consumer surveys. The evidence provided comes from a consumer survey undertaken by a leading publisher with input from the researchers. The third step is to construct a profit function and to know the price point that maximises publisher's profits. The final step consists of a comparison for each category and country of the difference between average market price and publishers' profit maximizing price.

4.2. Stage 1: the identification of average market prices

An estimated price has been calculated using average prices per book category and country. Market price estimates are made using the average retail price of thirty books sold, selecting the bestsellers on www.amazon.com, in each category based upon prices in September 2013. Table 3 reports the market price for the novel forms (New releases and Classic) and countries (UK, US) considered in the analysis. Whilst market prices for new releases and classic novels are practically the same for eBooks (P_E), classic novels are significantly more expensive than new releases for physical books (P_P). This evidence seems to indicate that the discount for digital versions is larger in those forms of novel without protected copyright.

F. Vendrell-Herrero et al. / Industrial Marketing Management xxx (2016) xxx-xxx

Table 3

Average prices and costs of physical (p) and electronic (E) books.

	UK	USA
P _P		
New releases	£7.99	\$12.49
Classic novels	£11.49	\$17.99
P _E		
New releases	£5.99	\$9.99
Classic novels	£5.99	\$8.99
Profit margin		
$1 - c_P$	20.26%	20.26%
$1 - c_{e}$	52.50%	52.50%

4.3. Stage 2: the estimation of demand functions for eBooks

The construction of a demand function for eBooks requires a significant amount of information for a complex market like the publishing industry. The research therefore includes a number of assumptions to simplify the problem; whilst the assumptions place significant limits on the research, the simplifications still give a realistic picture of the market. To test the rigour of the assumptions the work has been validated by industry experts. The first assumption refers to the fact that consumers do not purchase the same content in different formats (Greenstein, 2010). In particular an assumption is made that there are *n* consumers who purchase a book, selecting the format in which to purchase: physical or digital. This decision will depend on the relative prices of formats. If B_p is the number of books sold in physical format and B_E are the books sold in digital format, then $B_p + B_E = n$. In addition, if $Q_p = {B_p}/_n$ is the market share of physical books, and $Q_E = {B_E}/_n$ is the market share of digital books then $Q_p + Q_E = 1$, or $Q_p = f(Q_E) = 1 - Q_E$.

The second assumption refers to the price of the physical format, which is assumed to be exogenously given. The rationale behind this assumption is twofold. First, paper books are a mature format and consumers expect certain prices to be applied and the publishers understand the variables which affect the demand function. Second, the physical format serves as anchor in the digital format buying decision. This anchor effect is well-described in the experimental economics literature (Jones-Lee, 1989), which confirms the appropriateness of the payment card method as applied here (Camacho-Cuenca et al., 2004; Ryan & Watson, 2009).

The payment card method involves making an offer available to the consumer (an eBook in this case) at varied price points from below to above the anchor price of a comparable offer (in this case the same book in physical format). The stepwise variations (in eBook price) are presented sequentially until the consumer switches (or not) from one offering to the other. The switching point price difference is then used to determine the respondent's willingness to pay for the new offer. Points of maximum revenues for markets can be calculated. Consumers may positively value the offer, such as when the offer is valued at a point higher than the anchor. In this case the digital format of the book is given a higher value than the physical. In such a case, the indirect utility function of a consumer purchasing one unit of the physical format is:

$$U_p = R - P_p. \tag{1}$$

Whereas the purchase of a unit of the digital format implies a utility:

$$U_E = R + W_i - P_E \tag{2}$$

will prefer the eBook only if $U_E > U_p$, which implies that the following holds:

$$W_i > P_E - P_p. \tag{3}$$

Inequality (3) implies that a consumer buys the eBook and not the paper version only if his/her valuation for the digital format offsets the price difference across formats.

The implementation of the payment card first requires the collection of market data. In October 2013 an extensive survey of 4000 consumers in the UK and 4000 consumers in the US was conducted in collaboration with a leading international publisher. The survey included the payment card questions based on the data collected previously, allowing the estimation of the switching points. Table 4 gives detailed information concerning the switching points. The results show that the majority of the proportion of the population still prefers to read novels in physical form. The cheapest price proposed to the respondents was half of the market price. For example, in the US a classic novels market price is \$17.99, whilst its digital version is \$8.99. Using the payment card the eBook was offered to US consumers at a discounted price of \$4.49, but even with this large discount 44.1% of the respondents preferred the paper version, despite the price being four times higher.

With the data collected with the payment card we can directly estimate the demand functions $P_E = g(Q_E)$ and total revenues ($TR = g(Q_E) \cdot Q_E$)). The form of the function $g(\cdot)$ requires further analysis. Analysis provides 7 switching points (or observations) per eBook category and country, therefore the degrees of freedom condition the estimation of g. For that reason estimates are made only for linear, second and third degree polynomials. The log likelihood test is performed after model estimation and in most of the cases rejects the null hypothesis² that all polynomial forms considered have the same information, implying that third degree functions were the most informative and efficient to explain the demand form described by the switching points. The explanatory power of those models was high, ranging from $R^2 - 0.93$ to $R^2 = 0.98$.

4.4. Stage 3: the estimation of profit functions for eBooks

The information collected and analysed to this point was informative and sufficient to estimate optimal revenue points; however, the publisher is a profit maximizing organization and so it is necessary to identify the profit maximizing price point. The identification of this price requires the collection of further information to estimate the margin contribution of digital $(1 - c_E)$ and physical $(1 - c_p)$ formats. Availability of marginal contribution information is poor as it contributes towards a publisher's competitive advantage. For the analysis the industry partner provided figures for an average margin contribution for the sector; specified at the bottom of Table 3. The margin contribution to profits given for eBooks is ~50%, and for paper books is ~20%.³

where *R* represents the consumer's reservation price, P_p the price of the physical format, P_E the price of the eBook, and W_i consumer *i*'s specific extra value (positive or negative) that the consumer gives to the digital format in contraposition to the physical format. A consumer

² For example in modern novels in the US we reject the null hypothesis that linear and third degree (LR Chi² (2) = 5.93, Prob > Chi = 0.0516) and second and third degree (LR Chi² (1) = 5.43, Prob > Chi² = 0.0198) exhibit the same information at 5% level of significance. In other cases (Classic novels in US) we find the linear function is preferred. However, for homogeneity reasons we will show only third degree functions in this article. The profit maximizing points using the linear demand functions are quite close to those found using third degree functions and are reported in this article. Linear demand functions are available upon request, though an expert reader will be able to construct them herself using the data available in Table 4.

³ The true difference in the margin contribution between an eBook and a Physical book is subject to some discussion (for example see Hyatt, 2010). To address this limitation additional tests were carried out (available upon request), reducing the difference in margin from 30% to 20% and 10%. Profit maximization points do not change significantly when the margin contribution for physical books is 30%. Given the assumption of perfect substitut-ability between formats we see a significant increment of profit maximization prices when margin contribution of physical books is 40%. But even in this last case the difference in discount rates between classic novels and new releases is large and significant, which supports the arguments made in this article.

F. Vendrell-Herrero et al. / Industrial Marketing Management xxx (2016) xxx-xxx

Table 4 Switching points and eBook market share (Q_E) in the payment card.

UK – new releases		USA — new releases		
P _E	Q _E	P _E	Q _E	
£2.99	0.458	\$4.99	0.510	
£4.49	0.352	\$7.49	0.435	
£5.99	0.264	\$9.99	0.348	
£7.99	0.123	\$12.49	0.189	
£9.49	0.018	\$14.99	0.065	
£10.99	0.011	\$17.49	0.021	
£12.49	0.011	\$19.99	0.016	
UK — classic novels		USA – classic novels		
P _E	Q _E	P _E	Q _E	
£2.99	0.498	\$4.49	0.559	
£4.49	0.466	\$6.74	0.525	
£5.99	0.377	\$8.99	0.484	
£7.99	0.289	\$11.24	0.354	
£9.49	0.185	\$14.49	0.292	
£10.99	0.129	\$16.74	0.245	

A third assumption performed in this study is that the margin contribution is constant, and does not depend on the country or the type of novel. With all the data collected and three assumptions mentioned above, the profit function can be expressed in terms of the market share of eBooks

$$\pi - P_p \cdot (1 - Q_E) \cdot (1 - c_p) + g(Q_E) \cdot Q_E \cdot (1 - c_E)$$

$$\tag{4}$$

where P_p , c_p and c_E are held constant, and $g(Q_E)$ is a third degree demand function with estimated parameters and switching points. Demand and profit functions are drawn in Fig. 3a to d. In these figures the profit maximizing point determines the market share of eBooks in the profit function (graph at the bottom of the figure), and the market share of eBooks determines the price that maximises profits in the demand function (graph at the top of each figure).

4.5. Stage 4: The empirical validation of theoretical propositions

In the fourth and final stage we obtain the results that validate the theoretical propositions. As can be seen in Table 5 the results support our two theoretical propositions. For classic novels, where copyright normally no-longer applies, there are significant discounts offered. In the UK the profit maximizing price for the eBook is £8.59 and the market price £5.99, suggesting that the e-retailer is responsible for a 30% discount in relation to the profit-maximizing point. Similarly, in the US the profit maximizing price for the eBook is \$14.99 and the market price \$8.99, suggesting that the e-retailer is responsible for implementing discounts of over 40%. The results show that in the presence of digital servitization, retailers in the publishing industry enforce wholesale agreements, enabling them to set a market price significantly below the price desired by publishers. E-retailers wish to attract consumers to their websites and increase their sales volume; our results seem to suggest that e-retailers take advantage of the providers value offerings where there are no copyrights to increase their consumer base and revenues through price reductions. Our interpretation of this result is that the e-retailers action allows them to capture and maintain links with a large consumer group, increasing the dependence of the supplier on the e-retailer for access to the market. This empirically validates theoretical Proposition 1, since the provision of digital services (eBooks) seems to increase the dependence of upstream firms on downstream companies.

Our results also demonstrate that publishers have a mechanism to respond to the power of e-retailers. The inclusion of e-books with exclusive copyright allowed publishers to realise e-retailer market prices closer to publisher profit maximizing prices. For new releases publishers are assured a period of exclusive copyright, so we understand that new releases are a good proxy for the deployment of unique resource. Our results indicate that for new releases the estimated publishers' profit maximizing price approximately equals the market price. This result is consistent in both UK and US markets and suggests that publishers have regained power in the supply chain when deploying unique resource. For new releases the enforcement of copyrights diminishes the monopsony power of the retailer who cannot decrease market prices. Therefore, we take the evidence provided as empirical validation of theoretical Proposition 2, since the deployment of unique resources would appear to allow upstream companies to reduce relative dependence on downstream companies.

5. Discussion of the results

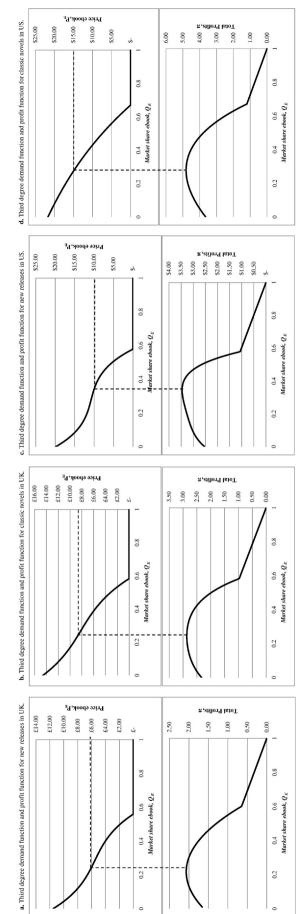
Publishers are dematerialising their offering by adding digital services (eBooks) to their existing product offer (books). This makes the publishing industry an appropriate context to analyse drivers of servitization such as digitization and firm interdependencies. In addition, large electronic retailers such as Amazon control the link channel to the final customer and have shifted the balance of power in the supply chain (Ritala et al., 2014). The analysis of the specific context is generating a body of managerial and economic literature to which we also contribute, as one of the main issues "involves the conflict between Amazon and publishers, and in particular their preference for different industry pricing models" (Gilbert, 2015, p. 165).

At the time of writing the articles published on pricing strategies of publishers and retailers are found to be complementary since they use different methodological approaches to reach a similar conclusion. In empirical terms, De los Santos and Wildenbeest (2015) perform an event study and find that after a wholesale model empowering retailers was implemented in 2012 in the US market prices decreased on average by 18%. Reimers and Waldfogel (2014) use market data to translate hourly price changes into an estimation of price elasticity of demand for eBooks. Their result suggests that eBooks are priced below the static profit maximizing level. Our empirical approach uses consumer survey data and a payment card to elicit demand functions. The results show that in conditions where the publisher does not have unicity of an offer, eBooks are priced 30–40% below the profit maximizing level. Three studies with different methodological strategies (i.e. event study, demand elicitation/market data, demand elicitation/survey data) identify a similar result which strengthens the relevance of Proposition 1, which states that the addition of digital services in product firms increases the relative dependence of upstream firms (i.e. profit maximizing publishers) on downstream companies (i.e. revenue maximizing retailers).

To the best of our knowledge previous research has not identified a way publishers can influence retailer's price positioning of their offerings. So far publishers' efforts have been focused on implementing "windowing", "disintermediation" or "agency pricing" strategies, but none of them appear to have an influence on the way retailers operate (Gilbert, 2015). However, we argue that there is a missing element in the toolkit of publishers, the deployment of immutable resource, secured in this case by the publisher holding copyright over work.

In a recent study Heald (2014) constructed a random sample of books for sale on Amazon.com and identified that there were more books for sale from the 1880s than the 1980s. Her result suggests that copyright status is negatively associated with books availability on Amazon. Building on this evidence our second proposition states that unique resources (i.e. copyright) allow upstream companies to reduce their dependence on downstream companies. Our results fully support this evidence. When publishers do not have exclusive copyright over a digital title the market price offered by the e-retailer is 30–40% below the publisher's profit maximizing price. However, when publishers have exclusive copyrights over the digital title market price offered by

F. Vendrell-Herrero et al. / Industrial Marketing Management xxx (2016) xxx-xxx





F. Vendrell-Herrero et al. / Industrial Marketing Management xxx (2016) xxx-xxx

10

Table 5

Market price and publishers' profit maximizing point for eBooks.

		Market price	Profit maximizing point	Discount
UK	New releases	£ 5.99	£ 6.08	1.48%
	Classic novels	£ 5.99	£ 8.59	30.27%
US	New releases	\$ 9.99	\$ 9.93	-0.60%
	Classic novels	\$ 8.99	\$ 14.99	40.03%

the e-retailer is practically the same as that which maximises profit. Our evidence seems to indicate that copyrighted books allow publishers to circumvent the otherwise dominant position of the e-retailers. This finding supports other research which demonstrates how unique resources can improve firm positioning and value capture processes in the supply chain (Costa et al., 2013; Finne et al., 2015; Keil et al., 2010; Sirmon & Hitt, 2003; Ulaga & Reinhart, 2011).

The provision of digital services requires the combination of cloud content (i.e. data, applications, eBooks), a physical product with embedded hardware and software and a link channel to deliver the service to the customer, usually a retailer (Porter & Heppelmann, 2014, p. 7). A strategic element of power in publishing supply chains is the control of the digital book reading devices, which is currently in the hands of retailers (i.e. Amazon's Kindle). A recent game-theoretical approach is consistent with this possibility. The work of Gaudin & White (2014) finds that if the retailer did not exclusively own the reading device, the equilibrium price point of eBooks in the wholesale agreement would be greater than it is under agency agreements.

The analysis in this paper focuses primarily on the pricing strategies of publishers and retailers. The assumption that price determination is the main element of rivalry between publishers and retailers is central to the literature in this area (De los Santos & Wildenbeest, 2015; Gaudin & White, 2014; Gilbert, 2015; Hua et al., 2011; Li et al., 2015; Reimers & Waldfogel, 2014), however we acknowledge that there are other factors such as specific investments or high exit costs that might explain the power relationship between publishers and retailers. Our data does not contain information to examine those factors sufficiently to comment on their impact and recent literature is silent on these issues as well. Further research is required to examine the role of specific investments and exit costs that can influence power in the publishing industry supply chain.

6. Conclusion

6.1. Academic implications

The literature on servitization was initiated with the seminal article of Vandermerwe and Rada (1988) and whilst their work discusses both goods and service firms servitization research has focused mainly on the move to implement services undertaken by manufacturing companies. The theoretical concepts of servitization have been applied in the study of digital technologies in software (Suarez et al., 2013) and music industries (Parry et al., 2012) and this sub-stream of research is named digital servitization (Lerch & Gotsch, 2015; Schroeder & Kotlarsky, 2015; Vendrell-Herrero & Wilson, 2016). This article is novel as it is explicitly positioned to examine digital servitization and the interdependencies of firms in supply chains. The choice of the digital transition of the publishing industry is relevant because it simultaneously involves the provision of digital services and the appearance of powerful electronic retailers (Gilbert, 2015), elements that have transformed the way firms in many industries compete (Porter & Heppelmann, 2014).

Our empirical analysis has three important insights that contribute towards the understanding of industry dynamics after digital servitization. First, our results confirm that digital servitization has transformed the structure of the supply chain, separating the infrastructure operation and service provision from production (Stabell & Fjeldstad, 1998) and impacting on the power of firms in vertical relationships (Cox, 1999; Scheer et al., 2014). Second, the methodological approach presented here is novel and offers an enhanced view of consumer surplus and worth value (Lepak et al., 2007) in digital servitization though the use of the payment card method (Ryan & Watson, 2009). Third, our evidence shows that provision of digital services produces a paradigm shift in consumer valuation (Anand et al., 2009; Rifkin, 2014).

In relation to supply chain structure, previous empirical research has analysed digital servitization from a unidirectional approach (e.g. Opresnik & Taisk, 2015; Parry et al., 2012), focusing on either a downstream or upstream firm perspective. This article provides a bidirectional perspective, analysing the power dynamics of the interdependencies between upstream and downstream parties. The evidence in the present research supports two theoretical propositions which state that (1) digital servitization empowers downstream firms when they gain control of link channels to consumers (Bustinza et al., 2013; Wise & Baumgartner, 1999), but (2) upstream companies can regain power when they control key resources which are desirable to the consumer (Costa et al., 2013; Finne et al., 2015; Ulaga & Reinhart, 2011). As such, the findings demonstrate that digital servitization produces asymmetric interdependencies that empower downstream companies when resources are not immutable. In the case where a provider holds immutable resource upstream companies are able to alter power interdependences in their favour. This is a significant contribution for the particular case of the publishing industry, as previous research was unable to identify an effective mechanism for publishers to rebalance the power in their dependent relationship with retailers (Gilbert, 2015).

The dynamics of power imbalance provides a further contribution to mainstream servitization and digital servitization literatures. These literatures are underpinned by the assumption that companies implementing servitization strategies go downstream, enhancing value creation at the cost of lowering value network dominance, which could harm their value capturing processes (Kowalkowski et al., 2015). This is one of the main reasons why servitization is considered a risky strategy and some companies have decided to de-servitize in order to survive (Benedetti et al., 2015). Nevertheless, our evidence suggests that having a dominant position in the supply chain and moving downstream through the supply chain are not necessarily related events. We argue that one important condition for product firms to successfully implement service business models is to lock in their competitive advantage by assuring they have control over the difficult to imitate elements of their offerings. These results are consistent with the predictions of the theoretical model of Lee, Staelin, Yoo, and Du (2013) who find that differentiation is a crucial factor to determine upstream profitability.

6.2. Managerial implications

The provision of digital and smart products has transformed the way firms compete and provide services (Porter & Heppelmann, 2014, 2015). Digital servitization has implications for the relational power a firm holds in the supply chain as the transition to service often empowers downstream companies (Bustinza et al., 2013; Wise & Baumgartner, 1999). In the case of the publishing industry Amazon illustrates this dominance having achieved 60% of the global market share in eBooks and exponential growth in both revenues and share price over the last decade. The past success of this company is linked to volume maximizing behaviour and seeking to reduce market prices (Baye et al., 2013; Gilbert, 2015). Digital servitization has produced a more complex situation for creative content producers upstream in the supply chain who have often experienced decreasing or stagnating revenues (Myrthianos et al., 2014).

To counteract the loss of power and reduction in revenue produced by the entry of retailers controlling linking channels, product firms have

applied a number of different strategies including windowing (Gilbert, 2015), different contractual agreements (Baye et al., 2013), disintermediation (Porter & Heppelman, 2014), and deployment of unique resources (Costa et al., 2013). The analysis here is context specific and focuses on publishing firms. Previous research in the book publishing industry has shown that agency contracts, windowing and disintermediation are not suitable strategies to maintain a sustainable position of power (Gilbert, 2015). In this work we show that holding immutable resource has an effect on the way publishers and retailers interact. Publishers have power in their relationship with retailers over new releases where they hold copyright, creating an immutable resource, but not with regards older publications where no copyright exists. Consequently, publishers need to focus on marketing unique resources for profit maximization and look at collaborative commodity strategies (i.e. volume) with retailers for out of copyright titles. A willingness to develop volume strategies for older titles may facilitate the development of cooperative strategies with digital retailers. Cooperation could be used to gain access to consumer transaction data (Bell, 2015), which would allow providers to better estimate demand functions and comprehend the interests and purchasing patterns of consumers.

Future dominance in the supply chain is not guaranteed and Amazon, as well as other digital retailers, will need to adopt cooperative approaches in the future (Ritala et al., 2014), and to assure that their dominant role in the industry provides more benefits than costs for upstream companies. The leading trade magazine Bookseller's editor Philip Jones notes "The worst thing that could happen [to book publishers] would be for Amazon to go away",⁴ but at the same time "The second worst thing would be for it to become more dominant".

6.3. Limitations and future research avenues

This article contributes to industrial marketing with an empirical methodological grounding based in microeconomics. This article provides a novel analysis of upstream-downstream bilateral relationships in servitization literature, which is also consistent with theoretical microeconomic techniques such as game theoretic models. Whilst game theoretic modelling is beyond the scope of this paper we acknowledge relevant research (e.g. Yoo & Lee, 2011) and our investigation provides opportunities for alternative research approaches, for example with regards the differences in business goals. Future game theoretic models may show how a dominant and revenue-maximizing firm affects the strategic decisions of other companies as well as the specific relevance of sources of competitive advantage such as the upstream-downstream knowledge asymmetries created by demand for new varieties.

Methodological assumptions in the construction of demand functions include perfect substitutability of physical and digital formats and their polynomial form. Such assumptions place limits upon the veracity of the work and future work could explore how demand functions differ using other assumptions and methods. In addition, demand functions estimated with survey data may suffer from hypothetical bias. Work should be undertaken to correct for this potential bias, eliciting demand functions in the laboratory (Camacho-Cuenca et al., 2004). Finally, profit functions were difficult to estimate since confidentiality clauses impeded access to data of publishers' cost functions and their marginal contributions, particularly the differences between cost and profit for physical and eBooks. Future research, including more precise information on the cost functions of publishers and intermediaries, will enhance the understanding of pricing strategies for physical and digital offerings.

We acknowledge that we make a strong assumption with regards the underlying strategy of Amazon. Our assumption that Amazon's strategy is that of a revenue maximizer is based on the observed data for the period of study and supported by the firm's market share price. However, 'time makes fools of us all' and in future greater data availability may challenge our assumption. In addition, according to Ritala et al. (2014) and Bell (2015) Amazon's core strategy is to create value though capturing data from consumers and making informed decisions on how to distribute and store products. This does not rule out the possibility that Amazon behaves as a revenue maximizing firm. Indeed, we contend that it is difficult to derive a convincing alternative conclusion from Fig. 2, where it is shown that the company has not reported a profit for fourteen years, whereas revenues have increased exponentially.

Whilst the present research uses the publishing industry as the main context of analysis, we expect that the theoretical and managerial implications of the present research can be instructive and provide guidance to others contexts. Future research should focus upon additional specific contexts. A recent example is the taxi industry where upstream firms represented by associations of licensed taxis have lost their dominant market position with the arrival of Uber in the downstream, who have developed an effective digital link channel to the consumer.

Another avenue of further inquiry is to identify patterns of power dynamics after digital disruption and assess whether alternative strategies for securing the competitive advantage of product firms, such as new contractual agreements, windowing or disintermediation, are effective in other contexts.

Acknowledgement

The authors would like to acknowledge the comments provided on early versions of this article by Professor Stan Siebert and Prof. Paul Edwards, comments received by attendees at ICBS 2014 and EUROMA 2015 conferences, and three anonymous referees. This research was supported by the European Commission under the Horizon 2020 Marie Skłodowska-Curie Actions project "MAKERS: Smart Manufacturing for EU Growth and Prosperity" with grant agreement number 691192, the Spanish Government under Grant ECO2014-58472-R, and the Junta de Andalusia under Grant P11-SEJ-7294.

References

- Aldrich, H., & Herker, D. (1977). Boundary spanning roles and organization structure. Academy of Management Review, 2(2), 217-230.
- Anand, B., Olson, P., & Tripsas, M. (2009). Ereading: Amazon's kindle (case study 9-709-406). Boston, MA: Harvard Business School.
- Baines, T., & Lightfoot, H. (2013). Made to serve: How manufacturers can compete through servitization and product service systems. New York, NY: John Wiley & Sons.
- Baird, A., & Raghu, T. S. (2015). Associating consumer perceived value with business models for digital services. European Journal of Information Systems, 24(1), 4-22.
- BarNir, A., Gallaugher, J. M., & Auger, P. (2003). Business process digitization, strategy, and the impact of firm age and size: The case of the magazine publishing industry. Journal of Business Venturing, 18(6), 789-814.
- Baye, M. R., De los Santos, B., & Wildenbeest, M. R. (2013). Searching for physical and digital media: The evolution of platforms for finding books. NBER working paper no. 19519.
- Bell, P. C. (2015). Sustaining an analytics advantage. MIT Sloan Management Review, 56(3), 21-24.
- Bell, S., Auh, S., & Smalley, K. (2005). Customer relationship dynamics: Service quality and customer loyalty in the context of varying levels of customer expertise and switching costs. Journal of the Academy of Marketing Science, 33(2), 169-183.
- Benedettini, O., Neely, A., & Swink, M. (2015). Why do servitized firms fail? A risk-based explanation. International Journal of Operations and Production Management, 35(6), 946-979.
- Besanko, D., Dranove, D., Shanley, M., & Schaefer, S. (2000). Economics of strategy. New York, NY: John Wiley&Sons.
- Bradley, J., Loucks, J., Macaulay, J., Noronha, A., & Wade, M. (2015). Digital vortex: How digital disruption is redefining industries. Global Center for Digital Business Transformation: An IMD and Cisco initiative (June 2015. (Retrieved February 5, 2016, from https://pdfs.semanticscholar.org/5a43/4925db8bbbc997b6b3c6c8bbaddc23540b3b. pdf)).
- Brynjolfsson, E., & McAfee, A. (2011). Race against the machine: How the digital revolution is accelerating innovation, driving productivity, and irreversibly transforming employment and the economy. Research brief. Massachusetts, MA: MIT Sloan School of Management.
- Bustinza, O. F., Parry, G., & Vendrell-Herrero, F. (2013). Supply and demand chain management orientation: The effect of adding services to product offerings. Supply Chain Management, 18(6), 618-629.
- Byrne, D. (2012). How music works. San Francisco, CA: McSweeney's.

F. Vendrell-Herrero et al. / Industrial Marketing Management xxx (2016) xxx-xxx

- Camacho-Cuenca, E., García-Gallego, A., Georgantzís, N., & Sabater-Grande, G. (2004). An experimental validation of hypothetical WTP for a recyclable product. *Environmental* and Resource Economics, 27(3), 313–335.
- Cannon, J. P., Doney, P. M., Mullen, M. R., & Petersen, K. J. (2010). Building long-term orientation in buyer-supplier relationships: The moderating role of culture. *Journal of Operations Management*, 28(6), 506–521.
- Carlborg, P., Kindström, D., & Kowalkowski, C. (2014). The evolution of service innovation research: A critical review and synthesis. *The Service Industries Journal*, 34(5), 373–398.
- Celly, K. S., & Frazier, G. L. (1996). Outcome-based and behavior-based coordination efforts in channel relationships. *Journal of Marketing Research*, 33(2), 200–210.
 Chesbrough, H., & Rosenbloom, R. S. (2002). The role of the business model in capturing
- Chesbrough, H., & Rosenbloom, R. S. (2002). The role of the business model in capturing value from innovation: Evidence from Xerox Corporation's technology spin-off companies. *Industrial and Corporate Change*, 11(3), 529–555.
- Christensen, C. (1997). The innovators dilemma. New York, NY: HarperCollins.
- Clay, K., Krishnan, R., & Wolff, E. (2001). Prices and price dispersion on the web: Evidence from the online book industry. *The Journal of Industrial Economics*, 49(4), 521–539.
- Coff, R. W. (1999). When competitive advantage doesn't lead to performance: The resource-based view and stakeholder bargaining power. Organization Science, 10(2), 119–133.
- Costa, L. A., Cool, K., & Dierickx, I. (2013). The competitive implications of the deployment of unique resources. *Strategic Management Journal*, 34(4), 445–463.
- Cox, A. (1999). Power, value and supply chain management. Supply Chain Management, 4(4), 167–175.
- Cox, J. F., Blackstone, J. H., & Spencer, M. S. (1995). APICS dictionary. Falls Church, VA: American Production and Inventory Control Society.
- Cusumano, M. A., Kahl, S. J., & Suarez, F. F. (2015). Services, industry evolution, and the competitive strategies of product firms. *Strategic Management Journal*, 36(4), 559–575.
- De los Santos, B., & Wildenbeest, M. R. (2015). *E-book pricing and vertical restraints*. (Available at SSRN 2506509).
- Dellarocas, C. (2003). The digitization of word of mouth: Promise and challenges of online feedback mechanisms. *Management Science*, 49(10), 1407–1424.
- Eggert, A., & Ulaga, W. (2010). Managing customer share in key supplier relationships. Industrial Marketing Management, 39(8), 1346–1355.
- Fang, E., Palmatier, R. W., & Steenkamp, J. B. E. (2008). Effect of service transition strategies on firm value. *Journal of Marketing*, 72(5), 1–14.
- Ferguson, R. J., Paulin, M., & Bergeron, J. (2005). Contractual governance, relational governance, and the performance of interfirm service exchanges: The influence of boundary-spanner closeness. *Journal of the Academy of Marketing Science*, 33(2), 217–234.
- Finne, M., Turunen, T., & Eloranta, V. (2015). Striving for network power: The perspective of solution integrators and suppliers. *Journal of Purchasing and Supply Management*, 21(1), 9–24.
- Gago, D., & Rubalcaba, L. (2007). Innovation and ICT in service firms: Towards a multidimensional approach for impact assessment. *Journal of Evolutionary Economics*, 17(1), 25–44.
- Gaudin, G., & White, A. (2014). On the antitrust economics of the electronic books industry. (Available at SSRN 2352495).
- Gilbert, R. J. (2015). E-books: A tale of digital disruption. The Journal of Economic Perspectives, 29(3), 165–184.
- Greenstein, S. (2010). Digitalization and value creation. IEEE Micro, 30(4), 4-5.
- Gulati, R., & Sytch, M. (2007). Dependence asymmetry and joint dependence in interorganizational relationships: Effects of embeddedness on manufacturer's performance in procurement relationships. Administrative Science Quarterly, 52(1), 32–69.
- Hart, P., & Saunders, C. (1997). Power and trust: Critical factors in the adoption and use of electronic data interchange. Organization Science, 8(1), 23–42.
- He, Q., Ghobadian, A., & Gallear, D. (2013). Knowledge acquisition in supply chain partnerships: The role of power. *International Journal of Production Economics*, 141(2), 605–618.
- Heald, P. J. (2014). How copyright keeps works disappeared. Journal of Empirical Legal Studies, 11(4), 829–866.
- Hinssen, P. (2010). The new normal. New York, NY: MachMedia NV.
- Holmström, J., & Partanen, J. (2014). Digital manufacturing-driven transformations of service supply chains for complex products. Supply Chain Management, 19(4), 421–430.
- Hua, G., Cheng, T. C. E., & Wang, S. (2011). Electronic books: To "E" or not to "E"? A strategic analysis of distribution channel choices of publishers. *International Journal of Production Economics*, 129(2), 338–346.
- Hyatt, M. (2010). Why do eBooks cost so much? A publisher's perspective. (Retrieved June 20, 2015, from http://michaelhyatt.com/why-do-ebooks-cost-so-much.html).
- Jones-Lee, M. (1989). The economics of safety and physical risk. Oxford, UK: Basil Blackwell. Keil, T., Maula, M. V., & Wilson, C. (2010). Unique resources of corporate venture capitalists as a key to entry into rigid venture capital syndication networks. *Entrepreneurship: Theory and Practice*, 34(1), 83–103.
- Kim, K. (2002). Output sector munificence and supplier control in industrial channels of distribution: A contingency approach. *Journal of Business Research*, 55(6), 427–440.
- Kindström, D., & Kowalkowski, C. (2014). Service innovation in product-centric firms: A multidimensional business model perspective. *Journal of Business & Industrial Marketing*, 29(2), 96–111.
- Kohtamäki, M., Partanen, J., Parida, V., & Wincent, J. (2013). Non-linear relationship between industrial service offering and sales growth: The moderating role of network capabilities. *Industrial Marketing Management*, 42(8), 1374–1385.
- Kothandaraman, P., & Wilson, D. T. (2001). The future of competition: Value-creating networks. *Industrial Marketing Management*, 30(4), 379–389.
- Kowalkowski, C., Windahl, C., Kindström, D., & Gebauer, H. (2015). What service transition? Rethinking established assumptions about manufacturers' service-led growth strategies. *Industrial Marketing Management*, 44(2), 59–69.

- Kumar, N. (2005). The power of power in supplier-retailer relationships. Industrial Marketing Management, 34(8), 863–866.
- Kumar, N., Scheer, L. K., & Steenkamp, J. B. E. (1995). The effects of perceived interdependence on dealer attitudes. *Journal of Marketing Research*, 32(3), 348–356.
- Kumar, N., Scheer, L. K., & Steenkamp, J. B. E. (1998). Interdependence, punitive capability, and the reciprocation of punitive actions in channel relationships. *Journal of Marketing Research*, 35(2), 225–235.
- Lee, C. W., Kwon, I. W. G., & Severance, D. (2007). Relationship between supply chain performance and degree of linkage among supplier, internal integration, and customer. *Supply Chain Management*, 12(6), 444–452.
- Lee, E., Staelin, R., Yoo, W. S., & Du, R. (2013). A meta-analysis of multibrand, multioutlet channel systems. *Management Science*, 59(9), 1950–1969.
- Lepak, D. P., Smith, K. G., & Taylor, M. S. (2007). Value creation and value capture: A multilevel perspective. Academy of Management Review, 32(1), 180–194.
- Lerch, C., & Gotsch, M. (2015). Digitalized Product–Service Systems in manufacturing firms: A case study analysis. *Research-Technology Management*, 58(5), 45–52.
- Li, Y., Lin, Z., Xu, L., & Swain, A. (2015). Do the electronic books reinforce the dynamics of book supply chain market? A theoretical analysis. *European Journal of Operational Research*, 245(2), 591–601.
- Lusch, R. F., & Brown, J. R. (1996). Interdependency, contracting, and relational behavior in marketing channels. *The Journal of Marketing*, 60(4), 19–38.
- Lusch, R. F., Vargo, S. L., & Tanniru, M. (2010). Service, value networks and learning. Journal of the Academy of Marketing Science, 38(1), 19–31.
- Matthyssens, P., & Vandenbempt, K. (2008). Moving from basic offerings to value-added solutions: Strategies, barriers and alignment. *Industrial Marketing Management*, 37(3), 316–328.
- Miller, D., & Shamsie, J. (1996). The resource-based view of the firm in two environments: The Hollywood film studios from 1936 to 1965. Academy of Management Journal, 39(3), 519–543.
- Morgan, R. M., & Hunt, S. D. (1994). The commitment-trust theory of relationship marketing. Journal of Marketing, 58(3), 20–38.
- Myrthianos, V., Vendrell-Herrero, F., Bustinza, O. F., & Parry, G. (2014). Firm profitability during the servitization process of the music industry. *Strategic Change*, 23(5–6), 317–328.
- Neely, A. (2008). Exploring the financial consequences of the servitization of manufacturing. Operations Management Research, 1(2), 103–118.
- Ng, I. C., & Smith, L. A. (2012). An integrative framework of value. *Review of Marketing Research*, 9(3), 207–243.
- Opresnik, D., & Taisch, M. (2015). The value of Big Data in servitization. International Journal of Production Economics, 165, 174–184.
- Palmer, M., Simmons, G., Robinson, P. K., & Fearne, A. (2015). Institutional maintenance work and power preservation in business exchanges: Insights from industrial supplier workshops. *Industrial Marketing Management*, 48(2), 214–225.
- Parry, G., Brax, S. A., Maull, R., & Ng., I. (2016). Visibility of consumer context: Improving reverse supply with internet of things data. *Supply Chain Management*, 21(2), 228–244.
- Parry, G., Bustinza, O. F., & Vendrell-Herrero, F. (2012). Servitisation and value co-production in the UK music industry: An empirical study of consumer attitudes. *International Journal of Production Economics*, 135(1), 320–332.
- Peppard, J., & Rylander, A. (2006). From value chain to value network: Insights for mobile operators. European Management Journal, 24(2), 128–141.
- Porter, M. E. (1985). How information gives you competitive advantage. *Harvard Business Review*, 63(4), 149–160.
- Porter, M. E., & Heppelmann, J. E. (2014). How smart, connected products are transforming competition. *Harvard Business Review*, 92(11), 64–88.
- Porter, M. E., & Heppelmann, J. E. (2015). How smart, connected products are transforming competition. *Harvard Business Review*, 93(10), 96–114.
- Preiss, K. J., & Murray, P. A. (2005). Fashions of learning: Improving supply-chain relationships. Supply Chain Management, 10(1), 18–25.
- Reimers, I., & Waldfogel, J. (2014). Throwing the books at them: Amazon's puzzling long run pricing strategy. (Available at SSRN 2442747).
- Rifkin, J. (2014). The zero marginal cost society: The internet of things, the collaborative commons, and the eclipse of capitalism. London, UK: Macmillan.
- Ritala, P., Golnam, A., & Wegmann, A. (2014). Coopetition-based business models: The case of Amazon.com. Industrial Marketing Management, 43(2), 236–249.
- Ryan, M., & Watson, V. (2009). Comparing welfare estimates from payment card contingent valuation and discrete choice experiments. *Health Economics*, 18(4), 389–401.
- Scheer, L. K., Miao, C. F., & Palmatier, R. W. (2014). Dependence and interdependence in marketing relationships: Meta-analytic insights. *Journal of the Academy of Marketing Science*, 43(6), 1–19.
- Schroeder, A., & Kotlarsky, J. (2015). Digital resources and their role in advanced service provision: A VRIN analysis. Proceedings of the spring servitization conference 2015. Paper presented at SSC2015 conference. UK: Birmingham.
- Sherer, S. A. (2005). From supply-chain management to value network advocacy: Implications for e-supply chains. Supply Chain Management, 10(2), 77–83.
- Sirmon, D. G., & Hitt, M. A. (2003). Managing resources: Linking unique resources, management, and wealth creation in family firms. *Entrepreneurship: Theory and Practice*, 27(4), 339–358.
- Stabell, C. B., & Fjeldstad, Ø. D. (1998). Configuring value for competitive advantage: On chains, shops, and networks. *Strategic Management Journal*, 19(5), 413–437.
- Suarez, F. F., Cusumano, M. A., & Kahl, S. J. (2013). Services and the business models of product firms: An empirical analysis of the software industry. *Management Science*, 59(2), 420–435.
- Teece, D. J. (2010). Business models, business strategy and innovation. Long Range Planning, 43(2–3), 172–194.
 Ulaga, W., & Reinartz, W. J. (2011). Hybrid offerings: How manufacturing firms combine
- Ulaga, W., & Reinartz, W. J. (2011). Hybrid offerings: How manufacturing firms combine goods and services successfully. *Journal of Marketing*, 75(6), 5–23.

Please cite this article as: Vendrell-Herrero, F., et al., Servitization, digitization and supply chain interdependency, *Industrial Marketing Management* (2016), http://dx.doi.org/10.1016/j.indmarman.2016.06.013

12

F. Vendrell-Herrero et al. / Industrial Marketing Management xxx (2016) xxx-xxx

- Vandermerwe, S., & Rada, J. (1988). Servitization of business: Adding value by adding services. *European Management Journal*, 6(4), 314–324.
 Vendrell-Herrero, F., & Wilson, J. R. (2016). Servitization for territorial competitiveness: Taxonomy and research agenda. *Competitiveness Review*, 26(5).
 Visnjic, I., & Van Looy, B. (2013). Servitization: Disentangling the impact of service business model innovation on manufacturing firm performance. *Journal of Operations Management*, 21(4), 160. 180. Management, 31(4), 169-180.
- Williamson, J. (1966). Profit, growth and sales maximization. *Economica*, 33(129), 1–16.
 Wise, R., & Baumgartner, P. (1999). Go downstream: The new profit imperative in manufacturing. *Harvard Business Review*, 77(5), 133–141.
 Yoo, W. S., & Lee (2011). Internet channel entry: A strategic analysis of mixed channel structures. *Marketing Science*, 30(1), 29–41.