ChemComm



COMMUNICATION

View Article Online



Cite this: *Chem. Commun.,* 2015 **51**. 13914

Received 22nd June 2015, Accepted 24th July 2015

DOI: 10.1039/c5cc05114b

www.rsc.org/chemcomm

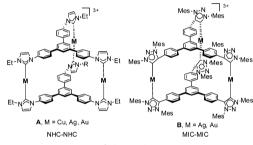
First homoleptic MIC and heteroleptic NHC-MIC coordination cages from 1,3,5-triphenylbenzene-bridged tris-MIC and tris-NHC ligands†‡

Carmen Mejuto, a Gregorio Guisado-Barrios, *a Dmitry Gusev and Eduardo Peris *a

The preparation of a triphenylbenzene-bridged tris-(1,2,3-triazolium) salt allowed us to obtain the first homoleptic tris-MIC cylinder-like cages of Ag and Au. The silver MIC-based cage reacts with the tris-NHC-Ag analogue to form the corresponding heteroleptic NHC-MIC silver cage in an unusual reaction involving the simultaneous exchange of the tris-NHC and tris-MIC ligands.

As defined by Constable in 1994, metallosupramolecular chemistry involves the use of combinations of bridging organic ligands and metal units to synthesize discrete or polymeric assemblies. The basis for the construction of metallosupramolecular structures are multitopic ligands with two or more binding domains separated by spacers, which, in combination with suitable metal fragments may form assemblies with various shapes and sizes.² Most of the known multitopic ligands are based on N or O donor atoms, and some of the most relevant advances in metallosupramolecular chemistry are associated with the names of Fujita, Raymond, 4 Stang,⁵ Nitschke, ^{2a,c,6} and Constable, ^{2b,7} among others.⁸ Extended poly-N-heterocyclic-carbene (NHC) ligands⁹ have recently been shown to be suitable scaffolds for the preparation of supramolecular assemblies by featuring only metal-carbon bonds. The topological diversity of poly-NHCs has allowed the rapid preparation of a variety of supramolecular assemblies that include molecular squares and triangles, 10 cylinder-like structures 11 and organometallic polymers.12

Parallel to the rapid growth of NHCs (normally imidazolylidenes), mesoionic carbenes (MICs)¹³ have recently emerged as a powerful subclass of NHCs due to their ease of accessibility



Scheme 1

and their arguably stronger electron donor properties compared to the normal NHC-analogues. ¹⁴ While monometallic complexes bearing mono-MIC ligands are widely used, poly-MIC ligands are not common, ¹⁵ and this explains why MIC-based supramolecular assemblies are still unknown.

We recently reported the preparation of a C_3 -symmetric tris-NHC ligand based on a 1,3,5-triphenylbenzene core, which we coordinated to rhodium and iridium.¹⁶ The same ligand was used for the preparation of nanometer-sized cylinder-like structures of Cu(i), Ag(i) and $Au(i)^{11g}$ with a hollow central cavity (A, Scheme 1). Based on these findings, we pursued the preparation of the related triphenylbenzene-bridged tris-MIC ligand, to obtain the corresponding molecular cages using a metal-controlled self-assembly methodology. Herein we report an effective preparation of a 1,3,5-triphenylbenzene-bridged tris-azolium salt that was used for the self-assembly formation of the related supramolecular cylinder-like MIC-based compounds of Ag(i) and Au(i) (B, Scheme 1).

The tris-triazolium salt 1 was obtained in 93% yield, by following the procedure depicted in Scheme 2. The salt was characterized by means of NMR spectroscopy, mass spectrometry and elemental analysis. The 1 H and 13 C NMR spectra of 1 confirmed the threefold symmetry of the compound. The triazolium C–H resonance appeared at δ 9.08 in the 1 H NMR spectrum. The 13 C NMR spectrum showed the resonance of the C–H carbon of the triazolium rings at 131.3 ppm.

^a Instituto de Materiales Avanzados (INAM), Universitat Jaume I, Avda. Vicente Sos Baynat, 12071-Castellón, Spain. E-mail: guisado@uji.es, eperis@uji.es

^b Department of Chemistry and Biochemistry, Wilfrid Laurier University, Waterloo, Ontario N2L 3C5, Canada

 $[\]dagger$ We would like to dedicate this work to Prof. Ekkehardt Hahn on the occasion of his 60th birthday.

[‡] Electronic supplementary information (ESI) available: Experimental procedures and full characterization of new compounds, including NMR spectra. Computational details. CCDC 1406599. For ESI and crystallographic data in CIF or other electronic format see DOI: 10.1039/c5cc05114b

Communication ChemComm

The reaction of 1 with 1.5 equivalents of Ag₂O in MeOH at 60 °C under the exclusion of light, afforded the tris-silver hexa-MIC complex 2 in 42% yield. This compound contains three silver atoms sandwiched between two triphenylbenzene-tris-MIC ligands. The ¹H NMR spectrum of 2 indicates that the compound is highly symmetric, as shown by the appearance of four signals due to the protons of the methyls at the mesityl groups (four signals with relative integrals 18:18:36:36). The ¹³C NMR spectrum shows the resonance due to the equivalent metallated carbene-carbon atoms at 169.7 ppm, exhibiting the coupling to both silver isotopes (${}^{1}J_{\text{C-Ag107}} = 165.0 \text{ Hz}, {}^{1}J_{\text{C-Ag109}} =$ 190.5 Hz). The ESI mass spectrum shows the most intense peak at m/z 919.2, assigned to $[M + PF_6]^{2+}$.

The reaction of 2 with six equivalents of [AuCl(SMe2)] in acetonitrile at room temperature for 5 days led to the formation of the trinuclear hexa-MIC complex 3 as an air-stable white solid, in 63% yield. The use of excess of Au allows the formation of 3 with three (AuCl₂)⁻ counter-anions. For this complex the ¹H NMR spectrum also confirms the threefold symmetry of the molecule (four signals are seen for the protons of the methyls at the mesityl groups, with relative intensities 2:2:1:1). The ¹³C NMR spectrum shows the diagnostic signals due to the equivalent carbene carbons at 161.1 ppm. The trimetallic nature of the complex was further confirmed by the ESI mass spectrum, which showed the main peak at m/z 1645.6, attributed to $[M + (AuCl_2)]^{2+}$.

The molecular structure of 2 was confirmed using X-ray diffraction studies (Fig. 1). The molecule consists of two tris-MIC ligands sandwiching the three silver atoms, thus rendering a hexacarbene complex cation, with three PF₆⁻ counter-anions. The average distance of the Ag-C_{MIC} bonds is 2.105(7) Å, and the C_{MIC}-Ag-C_{MIC} angle is 177.0°. The distance between the two central benzene rings is 4.318 Å. The three silver atoms form a triangle, with an Ag-Ag separation of about 13.96 Å.

Due to the similarities between the metric parameters of 3, to those shown by the silver complex with the related triphenylbenzenebridged-tris-NHC ligand (4, Scheme 3), 11g we decided to see if

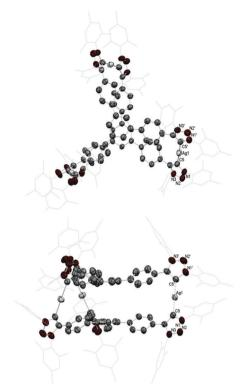


Fig. 1 Two perspectives on the molecular structure of complex 2 (hydrogen atoms and counterions (3 PF₆⁻) omitted for clarity). Mesityl groups are represented as wireframes for simplicity. Ellipsoids at 50% of probability. Selected bond distances (Å) and bond angles (deg): Ag1-C5 2.113(7), Ag1-C5' 2.097(7); C5-Ag1-C5' 177.9(3), N1-C5-C4 104.4(6), N1'-C5'-C4' 103.5(6)

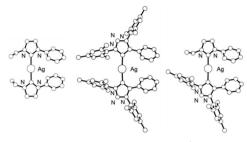
we could obtain a cylinder-type coordination complex combining the presence of both tris-NHC and tris-MIC ligands. The preparation of such a type of complex is very interesting because it would allow us to obtain for the very first time a coordination cage with two different types of carbenes. In order to obtain such a compound, we decided to react an equimolar amount of the tris-triazolium salt 1, with the tris-imidazolium salt 5, together with three equivalents of Ag₂O in MeOH at 60 °C for 12 hours. In principle, this reaction should allow us to detect the mixed NHC-MIC cage, just by considering a random distribution of the two ligands over the three metal centers. However, our expectations were exceeded, because the mixed NHC-MIC cage was the only metal complex detected in the ESI-mass spectrum of the reaction mixture (a main peak at m/z 1136.8 was observed, assigned to $[M + PF_6]^{2+}$). Moreover, the purification of the resulting metal complex allowed us to obtain the mixed NHC-MIC cage (6, Scheme 3) in 45% yield, thus close to the yield that we should have expected for the formation of this compound, had we assumed a random distribution of the two ligands about the trimetallic structure (50%).

The mixed NHC-MIC silver-based coordination cage 6 was characterized by NMR spectroscopy and mass spectrometry. The ¹H NMR spectrum revealed the presence of the two different carbene ligands, as observed by the appearance of the signals due to the ethyl groups and the methyls from the mesityl groups

ChemComm Communication

bound to the tris-NHC and tris-MIC ligands, respectively, and the number of signals is consistent with the threefold symmetry of the complex. The ¹³C NMR spectrum shows the distinct signals due to the presence of the two types of carbene carbons, both displaying the coupling with the two silver isotopes and therefore appearing as four doublets, two centered at 179.5 $(^{1}J_{\text{C-Ag107}} = 177.8 \text{ Hz}, \ ^{1}J_{\text{C-Ag109}} = 205.5 \text{ Hz})$, and the other two at 169.5 ppm (${}^{1}J_{C-Ag-107} = 177.8 \text{ Hz}$, ${}^{1}J_{C-Ag-109} = 168.8 \text{ Hz}$), for the NHC and MIC carbene carbons, respectively. These resonances are practically unshifted compared to the resonances of the di-(tris-MIC) and the di-(tris-NHC) silver complexes 2 and 6. 11g

Encouraged by this result, we decided to see if we could also obtain compound 6 by other reactions involving the reorganization of the preformed tris-carbene complexes 4 and 2. All the reactions were carried out in MeOH at 60 °C for 12 h, and the combination of reactants were as follows (Scheme 3): (i) equimolar amounts of the two tris-carbene cages, 2 and 4, (ii) equimolar amounts of 2 and the tris-imidazolium salt 5, (iii) equimolar amounts of 4 and the tris-triazolium salt 1, (iv) equimolar amounts of 6 and the tris-triazolium salt 1, and (v) equimolar amounts of 6 and the tris-imidazolium salt 5. The study of the products resulting from each reaction revealed that reactions (i)-(iii) produced the mixed NHC-MIC cage 6 in 40-50% yield, as the only detected (mass spectrometry) and isolable product. The reactions (iv) and (v) did not show any reorganization of the carbene ligands, and complex 6 was quasiquantitatively recovered from the reaction mixtures.



[Ag(MIC)₂]⁺, [Ag(NHC)₂]⁺,structures of [Ag(MIC)(NHC)]⁺ complexes (all hydrogen atoms are omitted for clarity).

These results indicate that, regardless of the thermodynamics of the overall reactions, the mixed MIC-NHC complex 6 may be formed and isolated from all possible reactions involving the combination of tris-carbene ligands (or azolium salts) and silver precursors. The reorganization of the ligand is also kinetically favored, as silver carbenes are often used for carbene transfer processes, 17 although in our case, we show an unusual example of carbene transfer affording an intermolecular recombination of ligands. This type of ligand redistribution is related to the one recently described by Albrecht and co-workers who found a spontaneous recombination of carbene-ligands in a series of Au-MIC complexes.18

In order to shed some light on these results, and to determine if the formation of the mixed MIC-NHC complex 6 is thermodynamically favorable compared to 2 and 4, we decided to calculate the thermodynamic parameters of reaction (i) shown in Scheme 3 using M06L DFT calculations. Since good-quality computational modelling of the complete structures 2, 4, and 6 is impossible, the calculations were performed on the mononuclear analogues, the optimized geometries of which are shown in Fig. 2. As an illustration of the validity of the computed model, the calculated structure of [Ag(MIC)₂]⁺ is significantly similar to the local coordination geometry around silver in 2. In particular, the calculated Ag-C distance, 2.10 Å, is close to the experimental distances, 2.105–2.114 Å in 2. A peculiar feature of $[Ag(MIC)_2]^+$ is the 38.6° phenyl group twist relative to the carbene plane. In the crystal structure of 2 (Fig. 1), the corresponding C₆ rings are similarly rotated by 35.2° and 31.0°, despite a more constrained geometry. In methanol, the formation of the mixed carbene complex, $[Ag(NHC)_2]^+ + [Ag(MIC)_2]^+ \rightarrow 2 [Ag(NHC)(MIC)]^+$, is thermo-neutral: $\Delta H = 0.0$ kcal mol⁻¹, whereas in the less polar benzene this reaction is calculated to be slightly favorable: $\Delta H =$ -1.6 kcal mol⁻¹. The calculated Ag–C bond enthalpy is stronger for MIC vs. NHC in $[Ag(NHC)(MIC)]^+$: 44.0 vs. 41.8 kcal mol⁻¹ in methanol.

Based on the computed energies, the mixed carbene complex is predicted to be the main species under equilibrium conditions, and the reason for being the only isolated complex should be attributed to factors beyond those that we should take into account in DFT calculations (trimetallic nature of the complexes, solubility of the complex, interactions of 2, 4, and 6 with the counter-ions [PF₆]⁻, or explicit interactions with the solvent).

In summary, we have described the first MIC-based molecular cages, and proved that these types of NHC-relatives may Communication ChemComm

be used for the metal-controlled self-assembly of nanometersized cylinder-shaped molecules. We were also able to synthesize a unique heteroleptic NHC-MIC cylinder-shaped cage, by the recombination of the ligands in the related MIC- and NHCbased cylinders, and by several other combinations. This reaction involves an unusual rearrangement, which clearly illustrates the lability of the tris-NHC and tris-MIC ligands on silver in solution.

We gratefully acknowledge financial support from MINECO of Spain (CTQ2014-51999-P) and UJI (P11B2014-02). Carmen Mejuto is thankful to the FPI program for a fellowship, and Gregorio Guisado-Barrios thanks the MINECO for a postdoctoral grant (FPDI-2013-16525). The authors are grateful to the Serveis Centrals d'Instrumentació Científica (SCIC) of the Universitat Jaume I for providing with spectroscopic and X-ray facilities.

Notes and references

- 1 E. C. Constable, Chem. Ind., 1994, 56-59.
- 2 (a) M. M. J. Smulders, I. A. Riddell, C. Browne and J. R. Nitschke, Chem. Soc. Rev., 2013, 42, 1728-1754; (b) E. C. Constable, Coord. Chem. Rev., 2008, 252, 842-855; (c) J. R. Nitschke, Acc. Chem. Res., 2007, 40, 103-112; (d) P. J. Steel, Acc. Chem. Res., 2005, 38, 243-250; (e) F. Wurthner, C. C. You and C. R. Saha-Moller, Chem. Soc. Rev., 2004. 33, 133-146.
- 3 (a) M. Fujita, M. Tominaga, A. Hori and B. Therrien, Acc. Chem. Res., 2005, 38, 369-378; (b) M. Fujita, Chem. Soc. Rev., 1998, 27, 417-425.
- 4 D. L. Caulder and K. N. Raymond, Acc. Chem. Res., 1999, 32, 975-982.
- 5 (a) T. R. Cook, Y.-R. Zheng and P. J. Stang, Chem. Rev., 2013, 113, 734-777; (b) R. Chakrabarty, P. S. Mukherjee and P. J. Stang, Chem. Rev., 2011, 111, 6810-6918; (c) S. Leininger, B. Olenyuk and P. J. Stang, Chem. Rev., 2000, 100, 853–907; (d) P. J. Stang and B. Olenyuk, Acc. Chem. Res., 1997, 30, 502-518.
- 6 (a) S. Zarra, D. M. Wood, D. A. Roberts and J. R. Nitschke, Chem. Soc. Rev., 2015, 44, 419-432; (b) A. M. Castilla, W. J. Ramsay and J. R. Nitschke, Acc. Chem. Res., 2014, 47, 2063-2073.
- 7 (a) E. C. Constable, Chem. Soc. Rev., 2013, 42, 1637-1651; (b) E. C. Constable, *Chem. Soc. Rev.*, 2007, **36**, 246–253.
- 8 (a) M. D. Ward, Chem. Commun., 2009, 4487-4499; (b) P. J. Steel and C. M. Fitchett, Coord. Chem. Rev., 2008, 252, 990-1006; (c) P. Dydio and J. N. H. Reek, Chem. Sci., 2014, 5, 2135-2145.
- 9 (a) M. Poyatos, J. A. Mata and E. Peris, Chem. Rev., 2009, 109, 3677-3707; (b) J. A. Mata, M. Poyatos and E. Peris, Coord. Chem. Rev., 2007, 251, 841-859.
- 10 (a) F. E. Hahn, C. Radloff, T. Pape and A. Hepp, Organometallics, 2008, 27, 6408-6410; (b) C. Radloff, F. E. Hahn, T. Pape and R. Fröhlich, Dalton Trans., 2009, 7215-7222; (c) C. Radloff, J. J. Weigand and F. E. Hahn, Dalton Trans., 2009, 9392-9394; (d) F. M. Conrady, R. Fröhlich, C. Schulte to Brinke, T. Pape and F. E. Hahn, Am. Chem. Soc., 2011, 133, 11496-11499; (e) M. Schmidtendorf, T. Pape and F. E. Hahn, Angew. Chem., Int. Ed., 2012, 51, 2195-2198;

- (f) M. Viciano, M. Sanau and E. Peris, Organometallics, 2007, 26, 6050-6054.
- 11 (a) F. E. Hahn, C. Radloff, T. Pape and A. Hepp, Chem. Eur. J., 2008, 14, 10900-10904; (b) C. Radloff, H. Y. Gong, C. Schulte to Brinke, T. Pape, V. M. Lynch, J. L. Sessler and F. E. Hahn, Chem. - Eur. J., 2010, 16, 13077-13081; (c) A. Rit, T. Pape and F. E. Hahn, J. Am. Chem. Soc., 2010, 132, 4572-4573; (d) A. Rit, T. Pape, A. Hepp and F. E. Hahn, Organometallics, 2011, 30, 334-347; (e) D. H. Wang, B. G. Zhang, C. He, P. Y. Wu and C. Y. Duan, Chem. Commun., 2010, **46**, 4728–4730; (f) C. Segarra, G. Guisado-Barrios, F. E. Hahn and E. Peris, Organometallics, 2014, 33, 5077-5080; (g) N. Sinha, F. Roelfes, A. Hepp, C. Mejuto, E. Peris and F. E. Hahn, Organometallics, 2014, 33, 6898-6904.
- 12 (a) O. Guerret, S. Sole, H. Gornitzka, M. Teichert, G. Trinquier and G. Bertrand, J. Am. Chem. Soc., 1997, 119, 6668-6669; (b) B. Karimi and P. F. Akhavan, Chem. Commun., 2011, 47, 7686-7688; (c) B. Karimi and P. F. Akhavan, *Inorg. Chem.*, 2011, **50**, 6063–6072; (d) B. Karimi and P. F. Akhavan, Chem. Commun., 2009, 3750-3752; (e) A. J. Boydston and C. W. Bielawski, Dalton Trans., 2006, 4073-4077; (f) L. Mercs, A. Neels and M. Albrecht, Dalton Trans., 2008, 5570-5576; (g) L. Mercs, A. Neels, H. Stoeckli-Evans and M. Albrecht, Dalton Trans., 2009, 7168-7178; (h) C. Zhang, J. J. Wang, Y. Liu, H. Ma, X. L. Yang and H. B. Xu, Chem. - Eur. J., 2013, 19, 5004-5008; (i) J. Choi, H. Y. Yang, H. J. Kim and S. U. Son, Angew. Chem., Int. Ed., 2010, 49, 7718–7722; (j) S. Gonell, M. Poyatos and E. Peris, Chem. – Eur. J., 2014, 20, 5746-5751.
- 13 (a) R. H. Crabtree, Coord. Chem. Rev., 2013, 257, 755-766; (b) G. Guisado-Barrios, J. Bouffard, B. Donnadieu and G. Bertrand, Angew. Chem., Int. Ed., 2010, 49, 4759-4762; (c) K. F. Donnelly, A. Petronilho and M. Albrecht, Chem. Commun., 2013, 49, 1145-1159.
- 14 P. Mathew, A. Neels and M. Albrecht, J. Am. Chem. Soc., 2008, 130, 13534-13535.
- 15 (a) M. T. Zamora, M. J. Ferguson and M. Cowie, Organometallics, 2012, 31, 5384-5395; (b) R. Maity, M. van der Meer and B. Sarkar, Dalton Trans., 2015, 44, 46-49; (c) S. Hohloch, S. Kaiser, F. L. Duecker, A. Bolje, R. Maity, J. Kosmrlj and B. Sarkar, Dalton Trans., 2015, 44, 686-693; (d) R. Maity, S. Hohloch, C.-Y. Su, M. van der Meer and B. Sarkar, Chem. - Eur. J., 2014, 20, 9952-9961; (e) E. C. Keske, O. V. Zenkina, R. Wang and C. M. Crudden, Organometallics, 2012, 31, 456-461; (f) E. C. Keske, O. V. Zenkina, R. Wang and C. M. Crudden, Organometallics, 2012, 31, 6215-6221; (g) J. Cai, X. Yang, K. Arumugam, C. W. Bielawski and J. L. Sessler, Organometallics, 2011, 30, 5033-5037; (h) R. Maity, M. Van der Meer, S. Hohloch and A. Sarkar, Organometallics, 2015, 34, 3090-3096; (i) D. I. Bezuidenhout, G. Kleinhans, G. Guisado-Barrios, D. C. Liles, G. Ung and G. Bertrand, Chem. Commun., 2014, 50, 2431-2433; (j) G. Guisado-Barrios, J. Bouffard, B. Donnadieu and G. Bertrand, Organometallics, 2011, 30, 6017-6021.
- 16 C. Mejuto, G. Guisado-Barrios and E. Peris, Organometallics, 2014, 33, 3205-3211.
- (a) I. J. B. Lin and C. S. Vasam, Coord. Chem. Rev., 2007, 251, 642-670; (b) C. E. Strasser, E. Stander-Grobler, O. Schuster, S. Cronje and H. G. Raubenheimer, Eur. J. Inorg. Chem., 2009, 1905-1912; (c) I. J. B. Lin and C. S. Vasam, Comm. Inorg. Chem., 2004, 25, 75-129.
- 18 D. Canseco-Gonzalez, A. Petronilho, H. Mueller-Bunz, K. Ohmatsu, T. Ooi and M. Albrecht, J. Am. Chem. Soc., 2013, 135, 13193-13203.